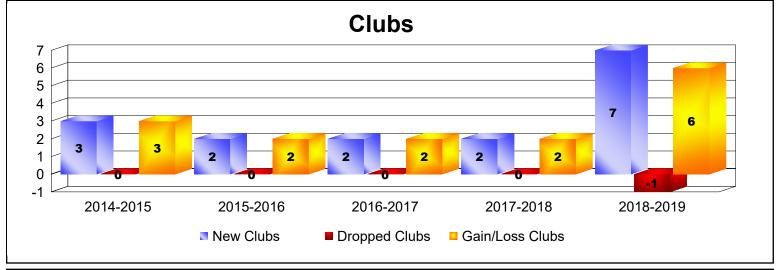
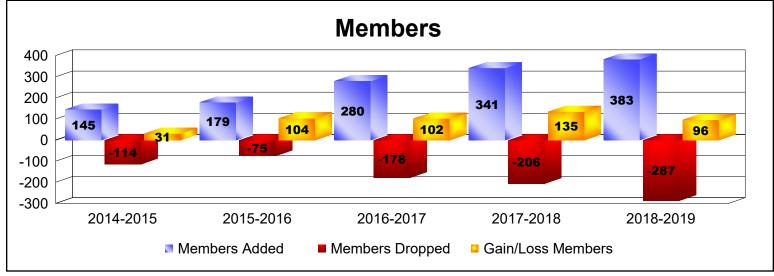
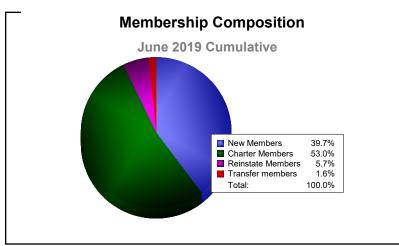
District M 2

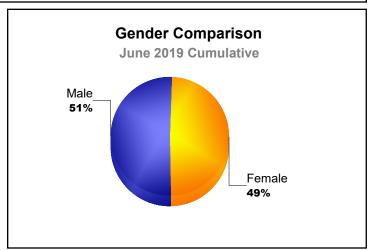
As of June 2019 Cumulative

Year	New Clubs	Dropped Clubs	Gain/ Loss Clubs	New Members	Charter Members	Reinstate Members	Transfer Members	Total Member Added	Total Members Dropped	Gain/ Loss Members
2014-2015	3	0	3	68	75	2	0	145	-114	31
2015-2016	2	0	2	127	51	1	0	179	-75	104
2016-2017	2	0	2	210	68	2	0	280	-178	102
2017-2018	2	0	2	266	67	7	1	341	-206	135
2018-2019	7	-1	6	152	203	22	6	383	-287	96
Average	3	0	3	165	93	7	1	266	-172	94









MBR0065 Page 1 of 1 10/23/2019 1:29:27PM